## KENMORE-TOWN OF TONAWANDA UNION FREE SCHOOL DISTRICT

## 2016-2017 BUDGET WORKSHOP PRESENTATION


## Board of Education Meeting March 29, 2016



## Today's Purpose







To explain and review challenges and considerations for 2016-2017 budget decisions Budget Draft 2

## A Transparent Process

Budget development began in November and the Board is facilitating complete transparency in critical decision making

- Public board meetings, presentations and budget workshops
- Information on website
- Input welcome feedback, meetings, calls, and community







## Criteria for Decision Making in Budget Development

- District mission statement
- Board and District goals
- NYSED requirements and mandates
- Student achievement data
- Degree of impact on students and core programs for college and career readiness
- Specific impact on number of and needs of students
- Impact on community and taxes





## Building a Budget to Support Our Students' Future

#### Mission:

We educate, prepare & inspire all to achieve their highest potential.

#### **District Goals:**

- All students will achieve mastery in literacy and numeracy.
   All students who graduate from KTUFSD will be challenged to reach College and Career Readiness expectations in literacy and numeracy.
- The District will achieve financial and capital sustainability.

#### **Board Goals:**

- \*Board Composition
- \*Communication Advocacy
- \*Board Self-Evaluation
- \*Superintendent Evaluation

### The Hard Facts

- 2016-2017 is another difficult budget year for school districts all across New York State – marginal increases in State Aid (GEA, Foundation Aid, contractual costs)
- Huntley PILOT loss adds increased revenue obstacles
- Consolidation Scenario I

Visit **ktufsd.org/budget** for more information on our budget.



## Impacting Decisions



- ✓ State & Federal Aid (Note: increases have historically not kept pace with increases in retirement and health insurance costs)
- ✓ Property Tax Cap = 4.64% limit
- ✓ Aligning Resources for teaching and learning



Students first in every decision!

## Strategies to Close the Budget



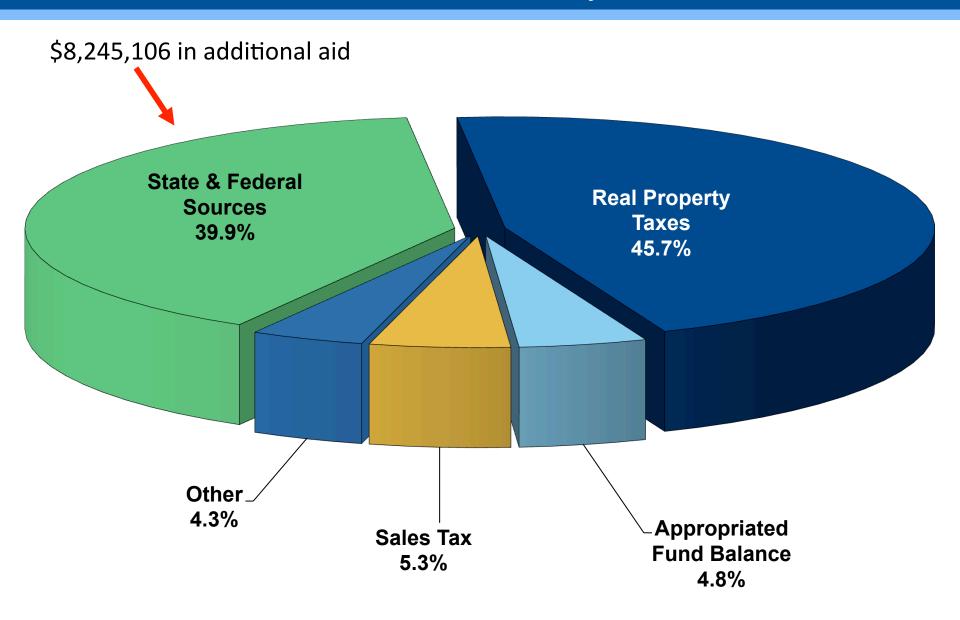


### Three ways to close a deficit:

- **M**Raise Taxes
- **Markonia** Reduce Expenditures
- ✓ Increase Use of Reserves/Fund Balance

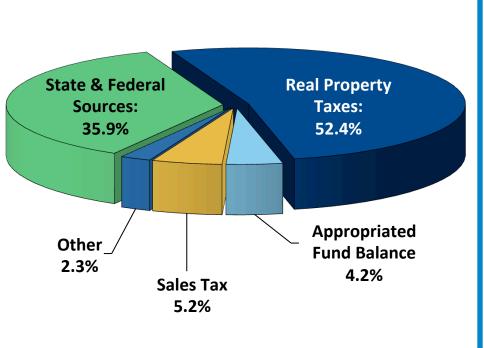
### 2015-16 (Current Year) Revenues

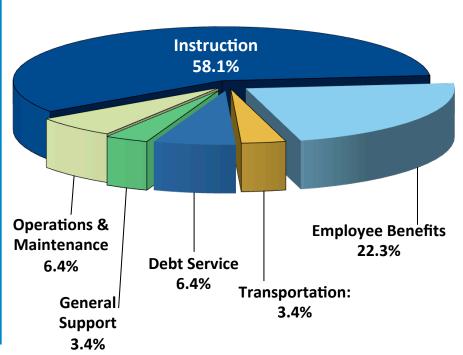
\*If foundation aid was fully restored



## 2016-17 Budget Projections

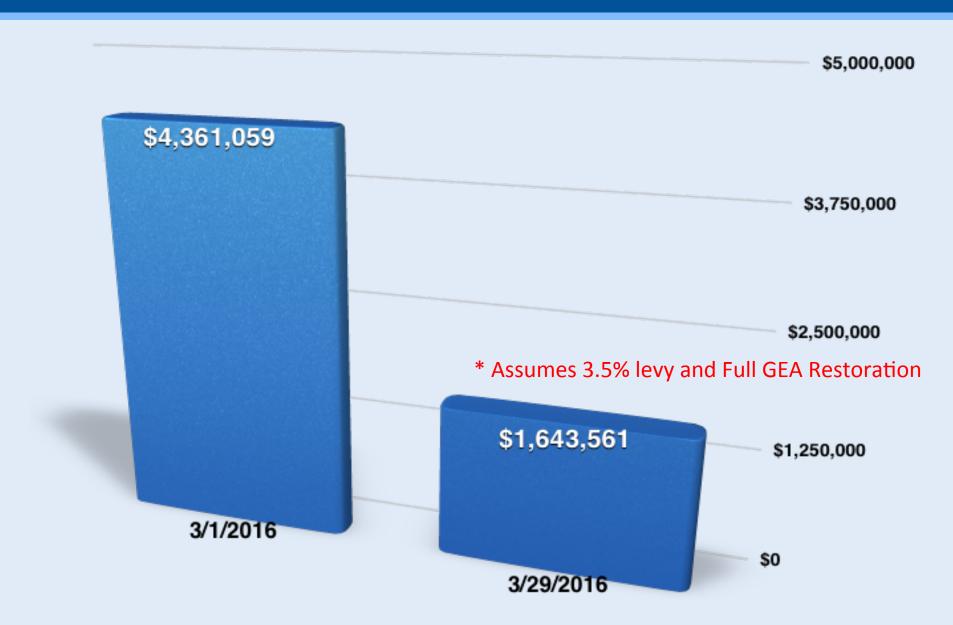
Revenues \$156,626,017 Expenditures \$158,269,578





**Budget Gap** \$1,643,561

## **Budget Status**



## Changes Since Budget Draft 1

Category	Budget Increase/ Decrease
Full GEA Restoration	-\$1,285,621
Worker's Compensation Increase	+\$75,000
Link Crew	+\$3,500
Consolidation Reductions	-\$1,510,377

<sup>\*</sup> Assumes 3.5% levy

### Tax Levy Threshold Calculation: OSC

A.	Total Real Property Tax Levy for Base Year	\$79,236,785
В.	Tax Base Growth Factor (minimum of 1.0)	1.0025
C.	Product of A * B	\$79,434,877
D.	Base Year PILOTS	\$3,993,434
E.	Sum of C + D	\$83,428,311
F.	Base Year Capital Tax Levy	\$1,338,318
G.	Difference of E - F	\$82,089,993
н.	Allowable Levy Growth Factor based on CPI (.12% for 2016-17)	1.0012
ı.	Product of G * H	\$82,188,501
J.	Budget Year PILOTS	\$915,462
K.	Difference of I - J	\$81,273,039
L.	Equals Tax Levy Limit	\$81,273,039
M.	Budget Year Torts and Judgments above 5% of Levy	\$0
N.	Budget Year Capital Tax Levy	\$1,637,705
Ο.	Budget Year Pension Expense above 2% increase in rate	\$0
	Eligible Prior Year Carryover	\$0
Р.	Tax Levy Limit Adjusted for Transfers + Exclusions (Sum L-O)	\$82,910,744
W.	Total Tax Levy Percentage Increase	4.64%

## Revenue Budget Items: Property Tax Cap Calculation

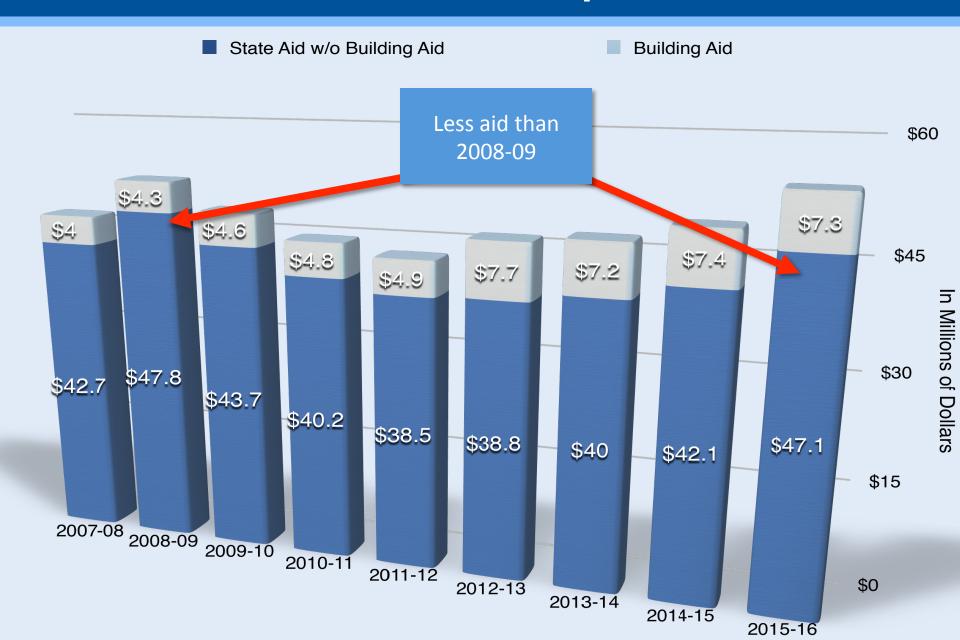
- ➤ 4.64% Potential Levy Increase If factors in the tax rate formula remain the same, the added cost to a taxpayer owning a \$100,000 house (market value) would be approximately \$96
- ➤ 3.5% Potential Levy Increase If factors in the tax rate formula remain the same, the added cost to a taxpayer owning a \$100,000 house (market value) would be approximately \$72

A tax levy increase will be necessary to close the 2016-17 budget gap and avoid further staffing reductions.

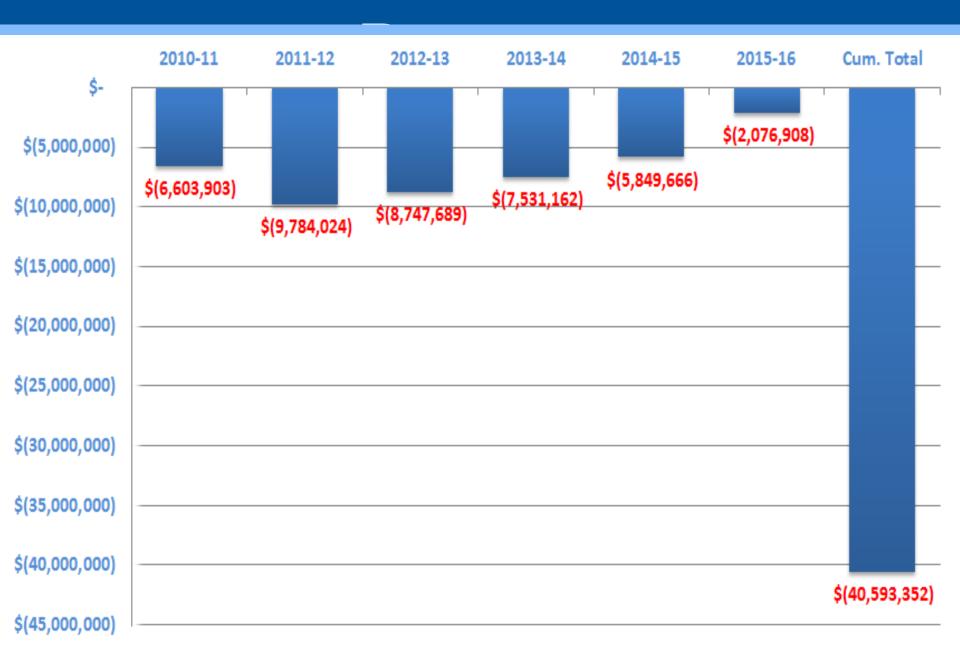
## Tax Levy Scenarios



## State Aid Comparison



### Effect of GEA on Ken-Ton



## **Bus Purchase Proposition**

Replacement Buses	Cost	
Ten - 65 Passenger Buses	\$1,149,678	
<b>Total Replacement Buses (10)</b>	\$1,149,678	
<b>Consolidation Buses</b>	Cost	
Three – 65 Passenger Buses	\$342,058	
<b>Proposition Total</b>	\$1,491,737 <i>(30%=\$447,521)</i>	

> 70% Aided by New York State

## Staffing Reductions

Staffing Reductions *Includes retirement, attrition and layoffs	Full Time
lo atou sati a mal	Full Time: 18
Instructional	Part Time: 2
Non-Instructional	Full Time: 20.5
	Part Time: 48
Administration	Full Time: 3
	Part Time: 0

## Next Steps

- Important Dates:
  - April 1 NYS Legislative Budget
  - April 12 Ken-Ton Budget Adoption
  - May 10 Ken-Ton Budget Hearing
  - May 17 Ken-Ton Budget Vote
- Continue to review staffing
- Finalize sales tax revenue projections
- Further budget reduction analysis to align with maintaining and/or enhancing all teaching and learning opportunities







# QUESTIONS? Thank you for your support!

More information will be posted at <a href="https://www.ktufsd.org/budget">www.ktufsd.org/budget</a>

KENMORE-TOWN OF TONAWANDA UNION FREE SCHOOL DISTRICT

1500 Colvin Blvd. Buffalo, NY 14223 (716) 874-8400 www.ktufsd.org





